
### TABLE OF CONTENTS

S/N	PAG	也
1.	Table of Contents	2-3
2.	Reports of the Accountant-General	l-5
3.	Audit Certificate	6
4.	Statement Number 1: Sources and Application of Funds	7
5.	Statement Number 2: Net Allocation to Local Govt. Councils	8
6.	Statement Number 3: Gross Allocation to Local Govt. Councils	9
7.	Statement Number 4: Analysis of Total Allocation to L.G.Cs	10
8.	Note Number 1: Statutory allocation	11
9.	Note Number 2: Value added Tax	12
10.	Note Number 3: Exchange Rate Gains	13
11.	Note Number 4: Excess PPT	.14
12.	Note Number 5: Excess Crude	15
13.	Note Number 6: Paris Club Refund	16
14.	Note Number 7: Stabilization Fund	.17
15.	Note Number 8: Excess Bank Charges Refund	.18
16.	Note Number 9(a): Primary School Teachers' Salary & Allowance	.19
17.	Note Number 9(b): Pry Sch Trs' Salary & Allowances (By LGCs)	20
18.	Note Number 10(a): Local Govt. Workers' Salary and Allowance	21

19.	Note Number 10(b): L.G Workers' Salary & Allowances (By LGCs)	22
20.	Note Number 11(a): Political Office Holders' Salary	23
21.	Note Number 11 (b): Political Office Holders' Salary (ByLGCs)	24
22.	Note Number 12(a): Traditional Councils' Allocation	25
23.	Note Number 12(b): Traditional Councils' Allocation (By LGCs)	26
24.	Note Number 13: Pension & Gratuity	27
25.	Note Number 14: Fund Transfer Charges	28
26.	Note Number 15(a): Agencies & Parastatals (By Months)	29
27.	Note Number 15(b): Agencies & Parastatals (By Departments)	30
28.	Note Number 16: Other Allocations.	.31
29.	Note Number 17(a): Net Distributable Fund.	32
30.	Note Number 17(b): Net Distributable Fund (By LGCs)	33
31.	Annexure I: Bases of Allocation	-36
32.	Annexure II: Components of Sources and Application of Funds37	'-38
33.	Annexure III: Four-year Financial Summary	39
34.	Annexure IV: Bar Charts showing Components of Sources of Funds.	40
35.	Annexure V: Bar Chart of Components of Application of Funds	.41
36.	Annexure VI: Sharing Formulae	42



## OFFICE OF THE STATE ACCOUNTANT GENERAL

### STATE JOINT LOCAL GOVERNMENTS

# ACCOUNTS & FINANCIAL STATEMENTS for the

YEAR ENDED 31STDECEMBER, 2017

CERTIFICATE
OF THE
AUDITOR-GENERAL, EKITI STATE.

I have examined the statements of Receipts and Payments of the Ekiti-State Joint Local Government Account and

Financial Statement for the Year ended 31stDecember,

2017 prepared and submitted by the State Accountant-

General in accordance with Section 125(2) of the

Constitution of the Federal Republic of Nigeria, 1999.

I have obtained information and explanations that I

required. In my opinion, the Statement of Account gives a

true and fair view of the state of affairs of the State Joint

Local Government Account and Financial Statement for the

year ended, 31st December, 2017.

T. T.

Daniel Alaba Kayode (FCNA, FCFIP, ACTI)

Auditor-General.

Ekiti-State

Page 6

# EKITI STATE OF NIGERIA OFFICE OF THE ACCOUNTANT-GENERAL ACCOUNTS AND FINANCIAL STATEMENTS FOR THEYEAR ENDED 31ST DECEMBER, 2017

#### REPORT OF THE ACCOUNTANT-GENERAL

These financial Statements have been prepared in accordance with the provisions of the Finance (Control and Management) Act cap 144 LFN and Ekiti State Joint Local Governments Account and Financial Statement of Funds to Local Governments Law, 2002 as amended. The Financial Statements is prepared on cash basis of accounting and comply with the generally accepted accounting practice.

To fulfill accounting reporting responsibilities, the Accountant-General is responsible for establishing and maintaining an adequate system of internal controls designed to provide reasonable assurance that the transactions recorded are within statutory authority and properly record the use of all public financial resources by the State Joint Local Governments Account and

Allocation Committee (JAAC). Responsibility for the allocation of funds and objectivity of the Financial Statements rests entirely with the JAAC.

Therefore, these Financial Statements reflect the financial position of the State Joint Local GovernmentsAccount Allocation Committee and its operations as at 31stDecember, 2017.

#### Page 4

#### RESPONSIBILITY FOR FINANCIAL STATEMENTS

I accept responsibility for the integrity of these Financial Statements, the information contained therein and their compliance with the Finance (Control and Management) Act 1958 as amended, the Monitoring of Revenue Allocation to Local Government Acts 2005 and Ekiti State Joint Local Governments Account and Allocation of Funds to Local Governments Law, 2002 as amended.

In my view, these Financial Statements fairly reflect the financial position of Ekiti State Joint Local Governments Account Allocation Committee, for the Year ended, 31st December, 2017 and its operations as at that date.

OluwayemisiOmobosola OWOLABI(Mrs)(FCNA,FCE,FIICA.ACTI).

Accountant-General& Permanent Secretary

Dated	this	dau of	 2018

Page 5

## EKITI STATE OF NIGERIA OFFICE OF THE ACCOUNTANT GENERAL MINISTRY OF FINANCE AND ECONOMIC DEVELOPMENT

## STATE JOINT LOCAL GOVERNMENT ACCOUNTS AND FINANCIAL STATEMENTS FOR THE YEAR ENDED, 31 DECEMBER, 2017 ANNEXURE III

#### FOUR YEAR FINANCIAL SUMMARY

	YEAR ENDED 31/12/2017	YEAR ENDED 31/12/2016	<u>YEAR ENDED</u> 31/12/2015	<u>YEAR ENDED</u> 31/12/2014
<u>SOURCES</u>	N	N	N	N
Statutory Allocation	14,686,232,703.53	10,558,527,213.97	14,570,348,582.81	19,852,766,064.41
Value Added Tax (V.A.T)	5,141,541,698.12	4,304,029,551.49	4,093,799,850.21	4,198,130,630.42
Exchange Rate Gains	1,179,208,297.07	1,232,009,256.55	782,455,602.93	223,170,352.27
Excess PPT	658,635,434.90	1,027,679,645.28	-	-
Excess Crude	95,255,639.40	-	49,632,045.09	117,079,680.67
Solid Meneral		31,507,438.04	-	-
Paris Club Refund	3,722,812,580.82	3,400,000,000.00		-
Stabilization Fund	54,744,620.34			
Contribution from State IGR				33,567,706.49
FG NLNG Intervention Fund		107,299,455.20	1,259,124,010.15	842,108,482.43
NNPC Refunds			46,626,763.71	392,730,497.16
SURE-P		-		1,354,770,075.12
Additionan Exchange Rate		116,701,199.70	•	
Excess Bank Charges Refund	3,444,488.01	10,798,330.05		_
Total Federal Allocation (a)	25,541,875,462.19	20,788,552,090.28	20,801,986,854.90	27,014,323,488.97
Sotp-gap Facility/SURE-P			381,765,300.78	
Other Income & Sundry Account		24,529,613.60	171,349,520.00	
Government deductions			184.391.611.06	
Ball-Out fund			991,036,972.45	
Balance B/F	133,780,987.36	1,066,327,705.93		-
Local Augmentation (b)	133,780,987.36	1,090,857,319.53	1,728,543,404.29	
Grand-total (a+b)	25,675,656,449.55	21,879,409,409.81	22,530,530,259.19	27,014,323,488.97
APPLICATION				
(A) First Line Charges				
Primary Education Fund/Emoluments	7,475,896,402.66	6,327,079,782.51	6,871,087,186.49	7,891,299,995.20
Local Govt. Workers' Salary/Emoluments	8,639,914,479.24	7,678,187,535.67	10,143,475,079.45	11,305,794,056.03
Political Office Holders' Salary	1,285,024,756.25	1,024,469,396.09	232,699,640.80	1,049,649,883.32
Traditional Councils' Allocation	734,311,632.80	469,720,141.62	666,565,553.93	972,886,591.11
Pension/Gratuity	4,283,554,990.27	2,645,503,876.57	2,214,079,271.66	1,702,304,888.06
Agencies & Parastatais	246,791,462.08	138,783,802.82	177,237,082.44	595,879,080.01
Community Development		-	-	102,461,419.52
NEFT Charges	1,400,000.00	1,100,000.00	1,100,000.00	1,221,691.07
Sub-total (a)	22,666,893,723.30	18,284,844,535.28	20,306,243,814.77	23,621,497,604.32
(B) Allocation to Local Govt. Councils				
Traditional Rulers' Car Non-oli Revenue/SURE-P	•	554,608,324.14	388,106,880.34	667,310,061.20 582,803,938.44
Non-on Revenue/30RE-P	-	-		112,897,506.49
Refund Ball-out & Augmentation	94,369,459.44	219,808,140.47	268,867,793.92	-
Social Security Fund	300,000,000.00	325,000,000.00	•	
MDGs-CG8		240,000,000.00	-	60,000,000.00
Security Fund	102,000,000.00	-	•	-
Capital Payment(Paris Club)	1,209,914,088.69	-		•
Government Deductions  ALGON	-	5,000,000.00	284,050,280.18	-
ALGON Sub-total (b)	1,706,283,548.13	1,344,416,464.61	941,024,954.44	1,423,011,506.13
Sub-total (a+b)	24,373,177,271.43	19,629,260,999.89	21,247,268,769.21	25,044,509,110.45
Capital Payment(Others)	•		•	670,037,876.39
Integrated Biometric Payroli	-	-	-	78,000,000.00
Net Distributable Funds	1,302,479,178.12	2,116,367,422.06	216,933,784.05	1,221,776,502.13
Balance c/f Total Disbursement		133,780,987.86	1,066,327,705.93	
iotai visb <b>ursemen</b> t	25,675,656,449.55	21,879,409,409.81	22,530,530,259.19	27,014,323,488.97

#### STATE JOINT LOCAL GOVERNMENTS ACCOUNT

#### **AND FINANCIAL STATEMENTS**

#### **STATEMENT 1**

### SOURCES AND APPLICATION OF FUNDS FOR THE YEAR ENDED 31ST DECEMBER, 2017

	NOTE	YEAR ENDED 31/12/2017	YEAR ENDED 31/12/2016
SOURCES		N	N
Statutory Allocation	1	14,686,232,703.53	10,558,527,213.97
Value Added Tax	2	5,141,541,698.12	4,304,029,551.49
Exchange Rate Gains	3	1,179,208,297.07	1,232,009,256.55
Excess PPT	4	658,635,434.40	1,027,679,645.28
Excess Crude Oil	5	95,255,639.40	-
Paris Club Refund	6	3,722,812,580.82	3,400,000,000.00
Stabilization Fund	7	54,744,620.34	-
Solid Meneral Revenue		•	31,507,438.04
Excess Bank Charges	8	3,444,488.01	10,798,330.05
FG NLNG Intervention		•	107,299,455.20
Additional Exchange Gains			116,701,199.70
Total Federal Allocation (a)		25,541,875,461.69	20,788,552,090.28
SURE-P/Stop-gap Facility			-
Other Incomes		-	24,529,613.60
Bail-Out Fund		-	-
Government Deduction		-	-
Balance B/F		133,780,987.86	1,066,327,705.93
Local Augmentation (b)			1,090,857,319.53
Grand-total (a+b)		25,675,656,449.55	21,879,409,409.81
APPLICATION			
(A) First Line Charges			
Primary Education Fund	9	7,475,896,402.66	6,327,079,782.51
Local Govt. Workers' Emoluments	10	8,639,914,479.24	7,678,187,535.67
Political Office Holders	11	1,285,024,756.25	1,024,469,396.09
Traditional Councils' Allocation	12	734,311,632.80	469,720,141.62
Pension/Gratuity	13	4,283,554,990.27	2,645,503,876.57
NEFT Charges	14	1,400,000.00	1,100,000.00
Agencies & Parastatais	15	246,791,462.08	138,783,802.82
Sub - Total		22,666,893,723.30	18,284,844,535.28
(B) Other First Line Items			
Traditional Rulers' Car		•	554,608,324.14
MDGs-CGS		•	240,000,000.00
Social Security Fund	16	300,000,000.00	325,000,000.00
Ball-out/Augmentation	16	94,369,459.44	219,808,140.47
Security Fund	16	102,000,000.00	-
Capital Payments(Paris Club Fund)	16	1,209,914,088.69	
ALGON			5,000,000.00
		1,706,283,548.13	1,344,416,464.61
Sub-total (A+B)		24,373,177,271.43	19,629,260,999.89
Capital Payment(Others)		•	-
Net Distributable Funds	17	1,302,479,178.12	2,116,367,422.06
Balance c/f		<u> </u>	133,780,987.86
Total Disbursement		<u>25,675,656,449.55</u>	21,879,409,409.81

#### STATE JOINT LOCAL GOVERNMENT ACCOUNT

#### **AND FINANCIAL STATEMENTS**

#### STATEMENT 2

## NET ALLOCATION TO LOCAL GOVERNMENT COUNCILS (AFTER FIRST LINE CHARGES) FOR THE YEAR ENDED 31ST DECEMBER, 2017

<u>s/no</u>	LOCAL GOVERNMENT	NET ALLOCATION	NET ALLOCATION
	<u>COUNCILS</u>		
		YEAR ENDED	YEAR ENDED
		<u>31/12/2017</u>	<u>31/12/2016</u>
		<del>-N-</del>	- <del>N</del> -
1	ADO-EKITI	105,596,328.70	159,005,898.73
2	AYEKIRE	80,418,609.59	131,182,999.74
3	EFON	76,691,037.42	127,063,807.52
4	EKITI EAST	79,178,544.41	129,812,652.87
5	EKITI SOUTH WEST	83,848,933.58	134,973,714.71
6	EKITI WEST	85,470,861.53	136,766,043.00
7	EMURE	70,477,798.90	120,197,804.00
8	IDO/OSI	86,758,072.63	138,188,488.96
9	IJERO	92,808,100.45	144,874,134.77
10	IKERE	81,077,350.98	131,910,948.69
11	IKOLE	86,867,683.87	138,309,615.98
12	ILEJEMEJE	61,043,797.66	109,772,663.31
13	IREPODUN/IFELODUN	77,294,013.28	127,730,132.25
14	ISE/ORUN	75,433,134.49	125,673,748.86
15	MOBA	80,882,750.40	131,695,903.30
16	OYE	78,632,160.23	129,208,865.39
		1,302,479,178.12	2,116,367,422.08

#### STATE JOINT LOCAL GOVERNMENTS ACCOUNT

#### **AND FINANCIAL STATEMENTS**

#### **STATEMENT 3**

## SUMMARY OF ALLOCATION TO LOCAL GOVERNMENT COUNCILS FOR THE YEAR ENDED 31ST DECEMBER, 2017

S/NO	LOCAL GOVERNMENT	<b>GROSS ALLOCATION</b>	<b>GROSS ALLOCATION</b>
	<u>COUNCILS</u>		
		YEAR ENDED	YEAR ENDED
		<u>31/12/2017</u>	<u>31/12/2016</u>
		<del>-N-</del>	<del>-N-</del>
1	ADO-EKITI	2,847,345,005.75	1,775,239,238.91
2	AYEKIRE	1,473,510,991.55	1,350,837,102.78
3	EFON	1,201,292,258.60	1,288,004,183.07
4	EKITI EAST	1,517,754,237.33	1,329,934,243.62
5	EKITI SOUTH WEST	1,745,301,154.15	1,408,659,529.44
6	EKITI WEST	1,683,657,852.25	1,435,999,166.23
7	EMURE	1,192,559,464.86	1,183,272,229.55
8	IDO/OSI	1,782,783,854.60	1,457,696,729.08
9	IJERO	1,716,275,826.78	1,559,677,560.40
10	IKERE	1,824,045,279.01	1,361,941,017.27
11	IKOLE	1,688,881,899.84	1,459,544,364.47
12	ILEJEMEJE	951,205,023.45	1,024,250,268.02
13	IREPODUN/IFELODUN	1,804,067,675.50	1,298,168,100.15
14	ISE/ORUN	1,352,693,824.94	1,266,800,646.34
15	MOBA	1,368,748,847.78	1,358,660,779.63
16	OYE	1,525,533,253.17	1,320,724,250.85
		<u>25,675,656,449.55</u>	21,879,409,409.81

#### STATE JOINT LOCAL GOVERNMENTS

### REPORT AND FINANCIAL STATEMENTS FOR THE YEAR ENDED, 31ST DECEMBER, 2017 STATEMENT4

### ANALYSIS OF TOTAL ALLOCATION TO THE LOCAL GOVERNMENT COUNCILS FOR THE YEAR ENDED 31ST DECEMBER, 2017

A	В	С	D	E	F	G	н	I	J	К	L	м	N
S/NO	LOCAL GOVERNMENT	PRIMARY EDUCATION	LOCAL GOVT	POLITICAL OFFICE	TRADITIONAL	PENSION &	LOCAL GOVT.	FUND TRANSFER	OTHER	NET DISTRIBUTABLE	BALANCE C/F	GRAND TOTAL	S/NO
	COUNCILS	FUND/EMOLUMENTS	WORKERS' SALARY/	HOLDERS' SALARY	COUNCILS'	GRATUITY	PARASTATALS/	CHARGES	ALLOCATIONS	FUNDS		ALLOCATION	
		(SUBEB)	EMOLUMENTS		ALLOCATION		AGENCIES	(NEFT&VAT CHARGES)					
		N	N	N	N	N	N	N	N	N	N	N	
1	ADO-EKITI	1,061,682,999.08	1,018,632,988.03	95,714,748.35	59,580,165.07	347,556,680.27	20,024,027.12	113,592.41	138,443,476.72	105,596,328.70	-	2,847,345,005.7	5 1
2	AYEKIRE	357,721,378.72	529,383,690.37	75,514,186.50	45,336,479.62	264,467,148.28	15,236,931.55	86,436.15	105,346,130.76	80,418,609.59	-	1,473,510,991.5	5 2
3	EFON	294,401,757.67	344,235,203.99	75,514,186.50	43,227,695.83	252,165,707.15	14,528,199.99	82,415.65	100,446,054.39	76,691,037.42	-	1,201,292,258.66	0 3
4	EKITI EAST	431,468,425.93	499,695,789.96	83,599,493.70	44,634,942.72	260,374,782.48	15,001,155.21	85,098.64	103,716,004.28	79,178,544.41	-	1,517,754,237.3	3 4
5	EKITI SOUTH WEST	436,683,265.63	696,312,625.88	79,556,850.10	47,277,102.40	275,787,634.11	15,889,146.66	90,136.04	109,855,459.76	83,848,933.58	-	1,745,301,154.1	5 5
6	EKITI WEST	524,483,000.53	536,535,301.28	79,556,850.10	48,194,668.91	281,140,193.47	16,197,527.42	91,885.43	111,987,563.58	85,470,861.53	-	1,683,657,852.2	5 6
7	EMURE	279,954,943.82	389,537,538.91	75,514,186.50	39,712,706.46	231,661,265.16	13,346,863.17	75,714.16	92,278,447.78	70,477,798.90	-	1,192,559,464.86	6 7
8	IDO/OSI	580,581,728.49	571,360,972.22	79,556,850.10	48,922,877.47	285,388,146.51	16,442,267.72	93,273.79	113,679,665.68	86,758,072.63	-	1,782,783,854.60	0 8
9	IJERO	518,016,028.86	524,827,600.17	83,599,493.70	52,345,534.31	305,353,973.31	17,592,572.92	99,799.25	121,632,723.80	92,808,100.45	-	1,716,275,826.78	8 9
10	IKERE	529,765,872.00	699,633,579.79	79,556,850.10	45,709,146.61	266,641,074.80	15,362,179.51	87,146.66	106,212,078.57	81,077,350.98	-	1,824,045,279.0	1 10
11	IKOLE	518,820,731.36	534,478,971.27	83,599,493.70	48,984,887.33	285,749,876.92	16,463,108.35	93,392.01	113,823,755.03	86,867,683.87	-	1,688,881,899.8	4 11
12	ILEJEMEJE	195,236,241.26	293,011,549.66	75,514,186.50	34,375,648.46	200,527,914.84	11,553,155.59	65,538.81	79,876,990.68	61,043,797.66	-	951,205,023.4	5 12
13	IREPODUN/IFELODUN	553,475,305.96	680,052,483.66	79,556,850.10	43,568,814.83	254,155,600.80	14,642,845.13	83,066.01	101,238,695.73	77,294,013.28	-	1,804,067,675.5	0 13
14	ISE/ORUN	397,729,925.58	400,323,465.74	75,514,186.50	42,516,067.65	248,014,474.64	14,289,032.11	81,058.90	98,792,479.32	75,433,134.49	_	1,352,693,824.9	4 14
15	мова	328,896,860.29	446,446,078.72	79,556,850.10	45,599,056.03	265,998,869.24	15,325,179.67	86,936.77	105,956,266.57	80,882,750.40	-	1,368,748,847.78	8 15
16	OYE	466,977,937.49	475,446,639.59	83,599,493.70	44,325,839.10	258,571,648.28	14,897,269.97	84,509.32	102,997,755.48	78,632,160.23	-	1,525,533,253.13	7 16
	TOTAL	7,475,896,402.66	8,639,914,479.24	1,285,024,756.25	734,311,632.80	4,283,554,990.27	246,791,462.08	1,400,000.00	1,706,283,548.13	1,302,479,178.12		25,675,656,449.55	5

## OFFICE OF THE STATE ACCOUNTANT-GENERAL NOTES TO FINANCIAL STATEMENTS FOR THE YEAR ENDED 31ST DECEMBER,2017

#### NOTE 9(b)

### PRIMARY EDUCATION FUND (BY LOCAL GOVERNMENT COUNCILS)

S/NO	LOCAL GOVT COUNCILS	TOTAL
		N
1	ADO-EKITI	1,061,682,999.08
2	AYEKIRE	357,721,378.72
3	EFON	294,401,757.67
4	EKITI EAST	431,468,425.93
5	EKITI SOUTH WEST	436,683,265.63
6	EKITI WEST	524,483,000.53
7	EMURE	279,954,943.82
8	IDO/OSI	580,581,728.49
9	IJERO	518,016,028.86
10	IKERE	529,765,872.00
11	IKOLE	518,820,731.36
12	ILEJEMEJE	195,236,241.26
13	IREPODUN/IFELODUN	553,475,305.96
14	ISE/ORUN	397,729,925.58
15	MOBA	328,896,860.29
16	OYE	466,977,937.49
	TOTAL	7,475,896,402.66

#### OFFICE OF THE STATE ACCOUNTANT-GENERAL

#### NOTES TO FINANCIAL STATEMENTS

#### FOR THE YEAR ENDED 31ST DECEMBER, 2017

#### NOTE 10(b)

### L.G WORKERS' WORKERS' EMOLUMENTS (BY LOCAL GOVERNMENT COUNCILS)

TOTAL

S/NO LOCAL GOVT.

5,110	COUNCILS	1011111
		N
1	ADO-EKITI	776,795,867.92
2	AYEKIRE	529,383,690.37
3	EFON	344,235,203.99
4	EKITI EAST	499,695,789.96
5	EKITI SOUTH WEST	628,074,324.43
6	EKITI WEST	536,535,301.28
7	EMURE	389,537,538.91
8	IDO/OSI	571,360,972.22
9	IJERO	524,827,600.17
10	IKERE	699,633,579.79
11	IKOLE	534,478,971.27
12	ILEJEMEJE	293,011,549.66
13	IREPODUN/IFELODUN	680,052,483.66
14	ISE/ORUN	400,323,465.74
15	MOBA	446,446,078.72
16	OYE	475,446,639.59
17	L.G Service Comm	148,169,675.35
18	Loans Board	46,483,468.09
19	PENCOM	47,183,976.67
20	Training School	68,238,301.45
	TOTAL	8,639,914,479.24

## OFFICE OF THE STATE ACCOUNTANT-GENERAL NOTES TO FINANCIAL STATEMENTS FOR THE YEAR ENDED 31ST DECEMBER, 2017

#### NOTE 11(b)

### POLITICAL OFFICE HOLDERS' SALARY (BY LOCAL GOVERNMENT COUNCILS)

S/NO	LOCAL GOVT. COUNCILS	TOTAL
		N
1	ADO-EKITI	95,714,748.35
2	AYEKIRE	75,514,186.50
3	EFON	75,514,186.50
4	EKITI EAST	83,599,493.70
5	EKITI SOUTH WEST	79,556,850.10
6	EKITI WEST	79,556,850.10
7	EMURE	75,514,186.50
8	IDO/OSI	79,556,850.10
9	IJERO	83,599,493.70
10	IKERE	79,556,850.10
11	IKOLE	83,599,493.70
12	ILEJEMEJE	75,514,186.50
13	IREPODUN/IFELODUN	79,556,850.10
14	ISE/ORUN	75,514,186.50
15	MOBA	79,556,850.10
16	OYE	83,599,493.70
	TOTAL	1,285,024,756.25

#### OFFICE OF THE STATE ACCOUNTANT-GENERAL

#### NOTES TO FINANCIAL STATEMENTS

#### FOR THE YEAR ENDED 31ST DECEMBER, 2017

#### NOTE 12(b)

### TRADITIONAL COUNCILS' ALLOCATION (BY LOCAL GOVERNMENT COUNCILS)

S/NO	LOCAL GOVT. COUNCILS	TOTAL
		N
1	ADO-EKITI	59,580,165.07
2	AYEKIRE	45,336,479.62
3	EFON	43,227,695.83
4	EKITI EAST	44,634,942.72
5	EKITI SOUTH WEST	47,277,102.40
6	EKITI WEST	48,194,668.91
7	EMURE	39,712,706.46
8	IDO/OSI	48,922,877.47
9	IJERO	52,345,534.31
10	IKERE	45,709,146.61
11	IKOLE	48,984,887.33
12	ILEJEMEJE	34,375,648.46
13	IREPODUN/IFELODUN	43,568,814.83
14	ISE/ORUN	42,516,067.65
15	MOBA	45,599,056.03
16	OYE	44,325,839.10
	TOTAL	734,311,632.80

#### OFFICE OF THE STATE ACCOUNTANT-GENERAL

S/NO LOCAL GOVT.

#### NOTES TO FINANCIAL STATEMENTS

#### FOR THE YEAR ENDED 31ST DECEMBER, 2017

#### NOTE 17(b)

### NET DISTRIBUTABLE FUND (BY LOCAL GOVERNMENT COUNCILS)

TOTAL

5,110	COUNCILS	1011111
		N
1	ADO-EKITI	105,596,328.70
2	AYEKIRE	80,418,609.59
3	EFON	76,691,037.42
4	EKITI EAST	79,178,544.41
5	EKITI SOUTH WEST	83,848,933.58
6	EKITI WEST	85,470,861.53
7	EMURE	70,477,798.90
8	IDO/OSI	86,758,072.63
9	IJERO	92,808,100.45
10	IKERE	81,077,350.98
11	IKOLE	86,867,683.87
12	ILEJEMEJE	61,043,797.66
13	IREPODUN/IFELODUN	77,294,013.28
14	ISE/ORUN	75,433,134.49
15	MOBA	80,882,750.40
16	OYE	78,632,160.23
	TOTAL	<u>1,302,479,178.12</u>

#### $\underline{\textbf{OFFICE OF THE STATE ACCOUNTANT-GENERAL}}$

#### NOTES TO FINANCIAL STATEMENTS

#### FOR THE YEAR ENDED 31ST DECEMBER, 2017

#### NOTE 10

#### OTHER STATUTORY RECEIPTS

MONTH	AMOUNT
	N
January	
February	
March	
April	
May	
June	
July	
August	
September	
October	
November	
December	
TOTAL	

#### OFFICE OF THE STATE ACCOUNTANT-GENERAL

#### NOTES TO FINANCIAL STATEMENTS

#### FOR THE YEAR ENDED 31ST DECEMBER, 2017

#### NOTE 17(a)

#### NET DISTRIBUTABLE FUND

MONTH	AMOUNT
	N
January	95,000,000.00
February	100,000,000.00
March	80,000,000.00
April	100,000,000.00
May	100,000,000.00
June	100,000,000.00
July	100,000,000.00
August	104,480,000.00
September	108,000,000.00
October	151,000,000.00
November	202,960,000.00
December	61,039,178.12
TOTAL	1,302,479,178.12

## EKITI STATE OF NIGERIA OFFICE OF THE STATE ACCOUNTANT-GENERAL NOTES TO FINANCIAL STATEMENTS FOR THE YEAR ENDED 31ST DECEMBER, 2017

#### NOTE 13

#### **PENSION & GRATUITY**

MONTH	AMOUNT
	N
January	338,795,405.62
February	326,434,961.79
March	328,417,589.15
April	10,000,000.00
May	392,824,933.78
June	373,912,674.26
July	464,098,550.92
August	399,543,905.29
September	402,052,806.44
October	402,691,887.89
November	401,240,432.99
December	443,541,842.14
TOTAL	4,283,554,990.27

## EKITI STATE OF NIGERIA OFFICE OF THE STATE ACCOUNTANT-GENERAL NOTES TO FINANCIAL STATEMENTS

#### FOR THE YEAR ENDED 31ST DECEMBER, 2017

#### NOTE 15(a)

#### **PARASTATALS & AGENCIES**

MONTH	AMOUNT
	N
January	15,162,942.23
February	15,317,549.79
March	13,522,323.51
April	15,698,847.50
May	14,311,459.80
June	16,984,036.15
July	31,613,738.69
August	20,867,632.93
September	29,970,992.63
October	22,776,949.44
November	22,017,917.19
December	28,547,072.22
TOTAL	246,791,462.08

#### OFFICE OF THE STATE ACCOUNTANT-GENERAL

#### NOTES TO FINANCIAL STATEMENTS

#### FOR THE YEAR ENDED 31ST DECEMBER, 2017

#### NOTE 8

#### EXCESS BANK CHARGES REFUND

MONTH	AMOUNT
	N
January	-
February	-
March	-
April	-
May	-
June	-
July	-
August	-
September	-
October	-
November	3,444,488.01
December	<del>_</del>
TOTAL	3,444,488.01

#### OFFICE OF THE STATE ACCOUNTANT-GENERAL

#### NOTES TO FINANCIAL STATEMENTS

#### FOR THE YEAR ENDED 31ST DECEMBER, 2017

#### NOTE 10(a)

#### LOCAL GOVERNMENT WORKERS' EMOLUMENTS

MONTH	AMOUNT
	N
January	498,700,290.00
February	344,539,018.95
March	817,241,987.86
April	525,397,934.29
May	501,737,399.79
June	625,855,831.21
July	1,302,868,448.55
August	520,586,042.32
September	826,764,569.01
October	571,304,970.24
November	572,478,885.35
December	1,532,439,101.67
TOTAL	8,639,914,479.24

## OFFICE OF THE STATE ACCOUNTANT-GENERAL NOTES TO FINANCIAL STATEMENTS FOR THE YEAR ENDED 31ST DECEMBER, 2017

#### NOTE 3

#### **EXCHANGE RATE GAINS**

MONTH	AMOUNT
	N
January	171,895,855.90
February	156,485,146.38
March	129,723,852.37
April	216,209,755.96
May	124,023,171.23
June	212,970,117.90
July	-
August	-
September	-
October	167,900,397.33
November	-
December	
TOTAL	1,179,208,297.07

## OFFICE OF THE STATE ACCOUNTANT-GENERAL NOTES TO FINANCIAL STATEMENTS FOR THE YEAR ENDED 31ST DECEMBER, 2017

#### NOTE 9(a)

#### PRIMARY EDUCATION FUND

MONTH	AMOUNT
	N
January	485,996,764.64
February	223,722,120.14
March	484,988,493.83
April	692,318,151.84
May	483,268,232.21
June	349,467,324.97
July	1,292,519,628.20
August	514,504,199.52
September	686,538,764.30
October	561,791,002.64
November	519,433,104.20
December	1,181,348,616.17
TOTAL	7,475,896,402.66

## OFFICE OF THE STATE ACCOUNTANT-GENERAL NOTES TO FINANCIAL STATEMENTS

#### FOR THE YEAR ENDED 31ST DECEMBER, 2017

#### NOTE 11(a)

#### POLITICAL OFFICE HOLDERS' SALARY

MONTH	AMOUNT
	N
January	88,346,879.50
February	188,346,879.50
March	77,000,000.00
April	138,346,879.50
May	-
June	88,346,879.50
July	238,847,263.50
August	88,346,879.50
September	88,346,879.50
October	112,402,456.75
November	88,346,879.50
December	88,346,879.50
TOTAL	1,285,024,756.25

## OFFICE OF THE STATE ACCOUNTANT-GENERAL NOTES TO FINANCIAL STATEMENTS

#### FOR THE YEAR ENDED 31ST DECEMBER, 2017

#### NOTE 12(a)

#### TRADITIONAL COUNCILS' ALLOCATION

MONTH	AMOUNT
	N
January	36,635,368.22
February	46,137,198.17
March	40,729,890.11
April	47,285,685.20
May	43,106,806.62
June	51,156,735.39
July	95,222,104.51
August	62,854,316.04
September	90,274,074.12
October	68,605,269.40
November	66,319,027.69
December	85,985,157.33
TOTAL	734,311,632.80

## OFFICE OF THE STATE ACCOUNTANT-GENERAL NOTES TO FINANCIAL STATEMENTS

#### FOR THE YEAR ENDED 31ST DECEMBER, 2017

#### NOTE 4

#### EXCESS PPT

MONTH	AMOUNT
	N
January	136,525,191.40
February	193,210,188.58
March	193,368,947.97
April	70,678,051.22
May	64,853,055.73
June	-
July	-
August	-
September	-
October	-
November	-
December	
TOTAL	658,635,434.90

## EKITI STATE OF NIGERIA OFFICE OF THE STATE ACCOUNTANT-GENERAL NOTES TO FINANCIAL STATEMENTS FOR THE YEAR ENDED 31ST DECEMBER, 2017

#### NOTE 1

#### STATUTORY ALLOCATION

MONTH	AMOUNT
	N
January	732,707,364.52
February	922,743,963.47
March	814,597,802.20
April	945,713,704.12
May	862,136,132.52
June	1,023,134,707.79
July	1,904,442,090.33
August	1,257,086,367.88
September	1,805,481,482.42
October	1,372,105,387.95
November	1,326,380,553.82
December	1,719,703,146.51
TOTAL	14,686,232,703.53

#### OFFICE OF THE STATE ACCOUNTANT-GENERAL

#### NOTES TO FINANCIAL STATEMENTS

#### FOR THE YEAR ENDED 31ST DECEMBER, 2017

#### NOTE 2

#### **VALUE ADDED TAX**

MONTH	AMOUNT
	N
January	416,985,838.81
February	383,986,270.84
March	374,197,245.33
April	419,274,513.62
May	448,694,450.93
June	423,235,415.06
July	440,113,941.51
August	430,226,952.84
September	460,702,307.13
October	435,849,649.11
November	476,937,397.31
December	431,337,715.63
TOTAL	<b>5,141,541,698.12</b>

## EKITI STATE OF NIGERIA OFFICE OF THE SATE ACCOUNTANT-GENERAL NOTES TO FINANCIAL STATEMENTS FOR THE YEAR ENDED 31ST DECEMBER, 2017

#### NOTE 14

#### **FUND TRANSFER CHARGES**

MONTH	PROVISION	ACTUAL	VARIANCE
	N	N	N
January	100,000.00	5,492.50	94,507.50
February	100,000.00	170,342.00	(70,342.00)
March	100,000.00	38,688.50	61,311.50
April	100,000.00	39,307.50	60,692.50
May	100,000.00	16,195.22	83,804.78
June	100,000.00	7,960.00	92,040.00
July	200,000.00	28,600.00	171,400.00
August	100,000.00	301,495.00	(201,495.00)
September	100,000.00	131,680.00	(31,680.00)
October	100,000.00	24,087.50	75,912.50
November	100,000.00	176,072.50	(76,072.50)
December	200,000.00	91,925.00	108,075.00
TOTAL	1,400,000.00	1,031,845.72	368,154.28

#### OFFICE OF THE STATE ACCOUNTANT-GENERAL

#### NOTES TO FINANCIAL STATEMENTS

#### FOR THE YEAR ENDED 31ST DECEMBER, 2017

#### NOTE 7

#### STABILIZATION FUND

MONTH	AMOUNT
	N
January	-
February	-
March	-
April	-
May	-
June	-
July	54,744,620.34
August	-
September	-
October	-
November	-
December	
TOTAL	54,744,620.34

## OFFICE OF THE STATE ACCOUNTANT-GENERAL NOTES TO FINANCIAL STATEMENTS FOR THE YEAR ENDED 31ST DECEMBER, 2017

#### NOTE 5

#### EXCESS CRUDE OIL

MONTH	AMOUNT
	N
January	-
February	-
March	-
April	-
May	-
June	-
July	-
August	-
September	-
October	-
November	95,255,639.40
December	
TOTAL	95,255,639.40

## OFFICE OF THE STATE ACCOUNTANT-GENERAL NOTES TO FINANCIAL STATEMENTS FOR THE YEAR ENDED 31ST DECEMBER, 2017

#### ·

#### NOTE 9

#### ADDITIONAL EXCHANGE GAIN

MONTH	AMOUNT
	N
January	
February	
March	
April	
May	
June	
July	
August	
September	
October	
November	
December	
TOTAL	

# EKITI STATE OF NIGERIA

# OFFICE OF THE STATE ACCOUNTANT-GENERAL NOTES TO FINANCIAL STATEMENTS

# FOR THE YEAR ENDED 31ST DECEMBER, 2017

## NOTE 6

# PARIS CLUB REFUND

MONTH	AMOUNT
	N
January	-
February	-
March	-
April	-
May	-
June	-
July	1,861,406,290.41
August	-
September	-
October	-
November	-
December	1,861,406,290.41
TOTAL	3,722,812,580.82

# ANNEXURE VI

# SHARING FORMULEA

# of LOCAL GOVERNMENT COUNCILS

S/N	L.G.Cs	NEW INDECIES	OLD INDECIES	VARIANCES
		w.e.f Nov, 2013		
а	ъ	c	d	e=c-d
1	ADO-EKITI	0.08113743866	0.07986620800	0.00127123066
2	AYEKIRE	0.06174010813	0.06273321500	-0.00099310687
3	EFON	0.05886832496	0.05776515600	0.00110316896
4	EKITI EAST	0.06078474143	0.06148562300	-0.00070088157
5	EKITI S. WEST	0.06438288635	0.06302944600	0.00135344035
6	EKITI WEST	0.06563244644	0.06424021200	0.00139223444
7	EMURE	0.05408154341	0.05404992900	0.00003161441
8	IDO-OSI	0.06662413513	0.06478946300	0.00183467213
9	IJERO	0.07128517645	0.07032474100	0.00096043545
10	IKERE	0.06224761335	0.06320615300	-0.00095853965
11	IKOLE	0.06670858144	0.06845188100	-0.00174329956
12	ILEJEMEJE	0.04681343307	0.04809769500	-0.00128426193
13	IREPODUN	0.05933286753	0.06014789500	-0.00081502747
14	ISE-ORUN	0.05789921577	0.05858168300	-0.00068246723
15	MOBA	0.06209768985	0.06140401500	0.00069367485
16	OYE	0.06036379803	0.06182668500	-0.00146288697
	TOTAL	1.0000000000	1.00000000	0.0000000000

# EKITI STATE OF NIGERIA OFFICE OF THE STATE ACCOUNTANT-GENERAL NOTES TO JAAC FINANCIAL STATEMENTS FOR THE YEAR ENDED 31ST DECEMBER, 2017

#### NOTE 15(b)

#### AGENCIES/PARASTATALS

S/N	Month	Auditor-Gen for	Acct-Gen/	LGSC: Training	Local Govt Service	Min of Local Govts	L.G Staff	Local Govt	Pension	L.G Pension	Total
		Local Govt	JAAC Office		Commission		Training School	Loans Board	Commission	Department	
		N	N	N	N	N	N	N	N	N	N
1	January	3,732,209.12	732,209.12	2,931,269.08	2,931,269.08	3,371,567.59	366,104.56	366,104.56	366,104.56	366,104.56	15,162,942.23
2	February	922,116.50	922,116.50	3,691,529.50	3,691,529.50	4,246,024.79	461,058.25	461,058.25	461,058.25	461,058.25	15,317,549.79
3	March	814,043.88	814,043.88	3,258,879.96	3,258,879.96	3,748,388.07	407,021.94	407,021.94	407,021.94	407,021.94	13,522,323.51
4	April	945,070.62	945,070.62	3,783,422.25	3,783,422.25	4,351,720.52	472,535.31	472,535.31	472,535.31	472,535.31	15,698,847.50
5	May	861,549.88	861,549.88	3,449,061.81	3,449,061.81	3,967,136.66	430,774.94	430,774.94	430,774.94	430,774.94	14,311,459.80
6	June	1,022,438.98	1,022,438.98	4,093,152.71	4,093,152.71	4,707,974.81	511,219.49	511,219.49	511,219.49	511,219.49	16,984,036.15
7	July	1,903,147.07	1,903,147.07	7,618,911.03	7,618,911.03	8,763,328.37	951,573.53	951,573.53	951,573.53	951,573.53	31,613,738.69
8	August	1,256,231.50	1,256,231.50	5,029,099.54	5,029,099.54	5,784,507.85	628,115.75	628,115.75	628,115.75	628,115.75	20,867,632.93
9	September	1,804,253.76	1,804,253.76	7,223,009.22	7,223,009.22	8,307,959.15	902,126.88	902,126.88	902,126.88	902,126.88	29,970,992.63
10	October	1,371,172.36	1,371,172.36	5,489,244.81	5,489,244.81	6,313,770.38	685,586.18	685,586.18	685,586.18	685,586.18	22,776,949.44
11	November	1,325,478.61	1,325,478.61	5,306,318.04	5,306,318.04	6,103,366.65	662,739.31	662,739.31	662,739.31	662,739.31	22,017,917.19
12	December	1,718,533.75	1,718,533.75	6,879,844.41	6,879,844.41	7,913,248.42	859,266.87	859,266.87	859,266.87	859,266.87	28,547,072.22
	TOTAL	17,676,246.03	14,676,246.03	58,753,742.36	58,753,742.36	67,578,993.26	7,338,123.01	7,338,123.01	7,338,123.01	7,338,123.01	246,791,462.08

# EKITI STATE OF NIGERIA OFFICE OF THE STATE ACCOUNTANT-GENERAL NOTES TO JAAC FINANCIAL STATEMENTS FOR THE YEAR ENDED 31ST DECEMBER, 2017

#### NOTE 16

## OTHER ALLOCATIONS TO LOCAL GOVERNMENT COUNCILS

	FUND/AUGUMENTATI						
S/N	MONTH	SOCIAL SECURITY	ON	PARIS FUND(CAPITAL)	SECURITY	TOTAL	
	COUNCIL				FUND		
		N	N	N	N	N	
1	ADO-EKITI	24,341,231.60	7,656,896.23	98,169,330.15	8,276,018.74	138,443,476.72	
2	AYEKIRE	18,522,032.44	5,826,380.63	74,700,226.66	6,297,491.03	105,346,130.76	
3	EFON	17,660,497.49	5,555,372.00	71,225,615.75	6,004,569.15	100,446,054.39	
4	EKITI EAST	18,235,422.43	5,736,223.19	73,544,315.03	6,200,043.63	103,716,004.28	
5	EKITI S. WEST	19,314,865.91	6,075,778.18	77,897,761.27	6,567,054.41	109,855,459.76	
6	EKITI WEST	19,689,733.93	6,193,698.49	79,409,621.62	6,694,509.54	111,987,563.58	
7	EMURE	16,224,463.02	5,103,646.02	65,434,021.31	5,516,317.43	92,278,447.78	
8	IDO-OSI	19,987,240.54	6,287,283.62	80,609,479.74	6,795,661.78	113,679,665.68	
9	IJERO	21,385,552.94	6,727,143.57	86,248,939.30	7,271,088.00	121,632,723.80	
10	IKERE	18,674,284.01	5,874,273.62	75,314,264.38	6,349,256.56	106,212,078.57	
11	IKOLE	20,012,574.43	6,295,252.77	80,711,652.52	6,804,275.31	113,823,755.03	
12	ILEJEMEJE	14,044,029.92	4,417,758.37	56,640,232.21	4,774,970.17	79,876,990.68	
13	IREPODUN	17,799,860.26	5,599,210.64	71,787,672.35	6,051,952.49	101,238,695.73	
14	ISE-ORUN	17,369,764.73	5,463,917.69	70,053,076.88	5,905,720.01	98,792,479.32	
15	мова	18,629,306.96	5,860,125.42	75,132,869.82	6,333,964.36	105,956,266.57	
16	OYE	18,109,139.41	5,696,498.99	73,035,009.68	6,157,107.40	102,997,755.48	
	TOTAL	300,000,000.00	94,369,459.44	1,209,914,088.69	102,000,000.00	1,706,283,548.13	

# EKITI STATE OF NIGERIA STATE JOINT ACCOUNT ALLOCATION COMMITTEE

# ACCOUNTS FOR YEAR ENDED 31<sup>ST</sup> DECEMBER, 2017

# **ANNEXURE I**

# **BASES OF ALLOCATION**

Pursuant to Section 162 (5) (7) & (8) of the 1999 Constitution of the Federal Republic of Nigeria as amended and Local Government Account Allocation of Revenue Law, 2012, as amended, funds accruing to the Local Government Councils were pooled into the Joint Account and appropriated as follows:

BENCHMARK

# A. FIRST LINE CHARGES

ITEMS

IIEMS	BENCHWARK
Pry. School Teachers' Salary	Based biometric payroll report
Local Government Workers' Salary	-do-
Political Office Holders' Salary	Based on approved
perquisites	
Traditional Councils' Allocation	4.90% of Statutory Allocation
	(i.e 98% of 5% of Statutory
	Allocation), subject to JAAC
	appropriation.
Bureau of Chieftaincy	0.1% of Statutory Allocation
	(i.e 2% of 5% of Statutory
	Allocation), subject to JAAC
	appropriation
Pension Commission	Based on approved return from
	PENCOM
Agencies & Parastatals	1.66% of Statutory Allocation
	Pry. School Teachers' Salary Local Government Workers' Salary Political Office Holders' Salary perquisites Traditional Councils' Allocation  Bureau of Chieftaincy  Pension Commission

## B. STATUTORY PAYMENTS

# a. Revenue Sharing Ratio:

The fund sharing ratio was as contained in annexure vi on page 42

.

# Page 34

# B. OTHER PAYMENTS

N

a. Social Security	300,000,000.00
b. Bail-out Refund/Augmentation	94,369,459.44_
c. Security Fund	102,000,000.00
d. Capital Payment(Paris Club Fund)	1,209,914,088.69

TOTAL <u>1,706,283,548.13</u>

Ekiti State Local Government Joint Account (Access Bank Account No: 0697249997): This is distributable pool account that warehouses all revenues, federal allocations in particular, accruable to the State Local Government Councils. The balance standing to the credit of the account as at 31st December, 2017 amounts to № 1,100,541,106.63 which consisted of the following items:

## -N

i. LG & SUBEB April Deduction	436,352,512.02
ii .Gratuity	30,000,000.00
iii. Traditional Rulers/Parastatals	160,571,407.51
iv .Social Security	50,000,000.00
v Excess Neft Charge Provision	368,154.28
vi.June,2017Pension	331,198,543.51

 vi. Other Uneffected Transactions as at 31st Dec,2017
 92,050,489.31

 Total
 1,100,541,106.63

**N**-

b. Balance brought forward as at 31st December

Balance carried forward to Jan, 2018

- C. EKSG Local Govrt. LB Account 1976859019 Balance as At 31st December, 17№ 515,787.61
- D. EKSG Local Govrt. LB Account 2502338011 Balance as At 31st December, 17№ 4,970,701.48

Page 35

- E. Ekiti Joint Local Government Salary Account (Access Bank Account No. 0702642483). The account dedicated for Electronic Salary payment has a balance of N3,054,149.37 due to NIBSS salary returned.
- F. Ekiti-State JAAC Account (FBN Account No. 2016518661)

Formerly warehouses all funds accruable to Local Government Councils with a balance of **N 578,269.84** as at December 31, 2017.

G. EKS Local Government Salary Refund Account (Sterling Bank Account No 0041390231)

An account where wrong payments arising from Local Governments and LGEAs salaries are remitted. The amount standing to the credit of the account as at December 31, 2017 amounts to #90,157,553.00.

H.EKS Local Government Capital Account NO 0030045063 with the balance of \$2,252,689.26 as at 31st Dec, 2017 domiciled with Skye Bank plc. .

I. EKS Local Government Capital Account No 0030045063 with the balance of \$157,811,280.87 as at  $31^{st}$  December, 2017 domiciled with Sterling Bank plc.

# J. OPENING AND CLOSING BALANCES

The balance of **N 0.00** represents closing balance brought forward from December, 2017 to January, 2018.

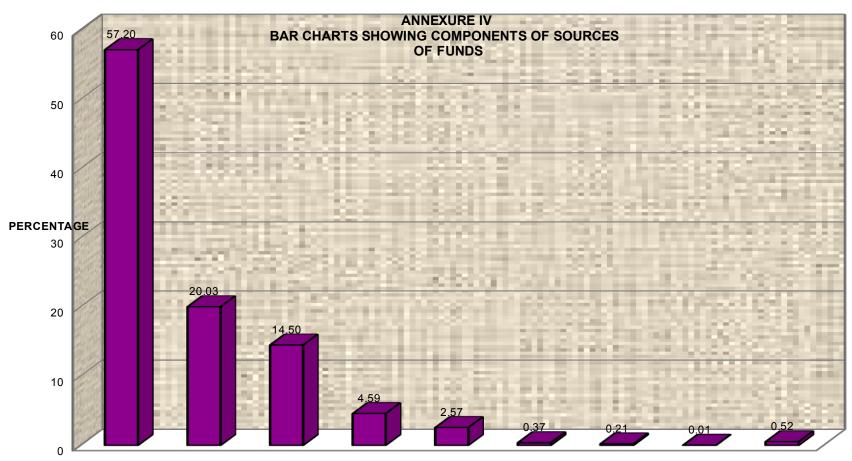
Page 36

# **ANNEXURE II**

# COMPONENTS OF SOURCES AND APPLICATION OF FUNDS A. COMPONENTS OF TOTAL REVENUE

	Revenue Head	<u>%</u>
1.	Statutory Allocation	57.20
2.	Value Added Tax	20.03
3.	Paris Club Refund	14.50
4.	Exchange Rate Gain	4.59
5.	Excess PPT	2.57
6.	Excess Crude	0.37
7.	Stabilization Fund	0.21
8.	Excess Bank Charges	0.01
9.	Balance b/f	<u>0.52</u>
	Total	<u>100.00</u>

	B. <u>COMPONENTS OF FUNDS APPLICATION</u>	
	Expenditure Head	<u>%</u>
1.	Local Government Staff Salary	33.65
2.	Primary School Staff Salary	29.12
3.	Pension/Gratuity	16.68
4.	Net Distributable Fund	5.07
5.	Political Office Holders' Salary	5.00
6.	Capital Payment(Paris Club Fund)	4.71
7.	Traditional Council	2.80
8.	Social Security	1.17
9.	Agencies/Parastatals	0.96
10.	Security Fund	0.40
11.	Bail-out Fund	0.37
12.	Chieftaincy Affairs	0.06
13.	Fund Transfer Charges	0.01
14.	Balance C/F	<u>0.00</u>
	Total	<u>100.00</u>



Statutory Allocationalue Added Taparis Club Refun Exch Rate Gain Excess VEN UE Free Crude Stabilization Flux Club Refun Exch Rate Gain Excess VEN UE Free Stabilization Flux Club Refun Exch Rate Gain Excess VEN UE Free Stabilization Flux Club Refun Exch Rate Gain Excess VEN UE Free Stabilization Flux Club Refun Exch Rate Gain Excess VEN UE Free Stabilization Flux Club Refun Exch Rate Gain Excess VEN UE Free Stabilization Flux Club Refun Excess Flux Club Refun Excess VEN UE Free Stabilization Flux Club Refun Excess Flux Club

		LG Staff
		Pry Sch Empl Sal
Statutory Allocation	57.20	Pension & Gratuity
Value Added Tax	20.03	Net Distributable Fund
Paris Club Refund	14.50	Pol Office Hol Sal
Exch Rate Gain	4.59	Capital Payment(Paris Club Fund)
Excess PPT	2.57	Trad Rulers' Fund
Excess Crude	0.37	Social Security
Stabilization Fund	0.21	Agencies/Parastatals
Excess Bank Charges	0.01	Security Fund
Balance B/F	0.52	Bail-out
Total	100.00	Chieftancy Affairs
		Neft Charge
		Balance C/F
		Total

33.65

29.12

16.68

5.07

5.00 4.71

2.80

1.17

0.96

0.40

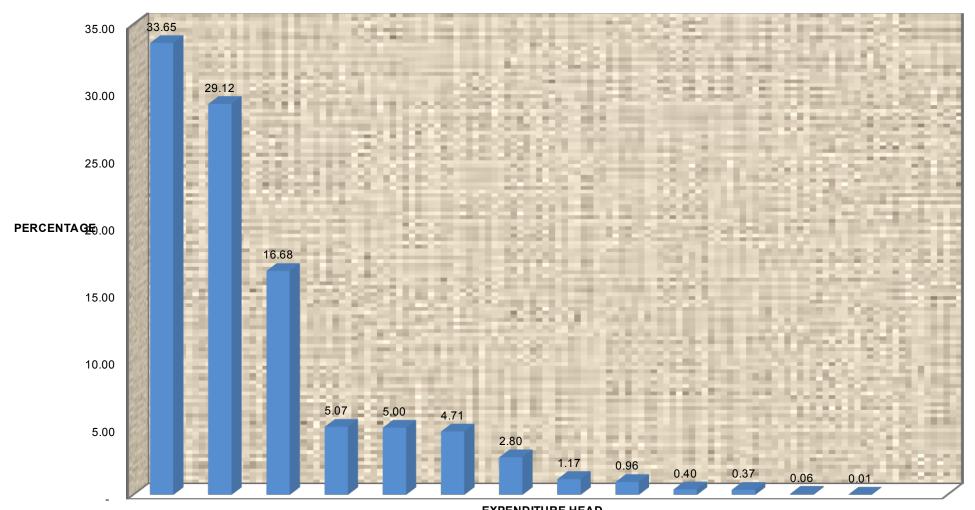
0.37

0.06

0.01

100.00

# ANNEXURE V: BAR CHARTS OF COMPONENTS APPLICATION OF FUNDS



LG StaffPry Sch Empension & Neetonisyributableof Official Polygalent (Parts a Full Charge Balance C/F

\_ ..